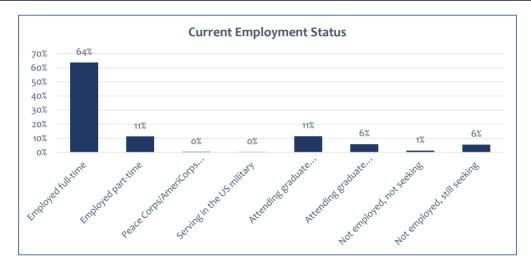
Ī	N Valid	635
	Missing	14

2. Check one category that BEST describes your current employment status

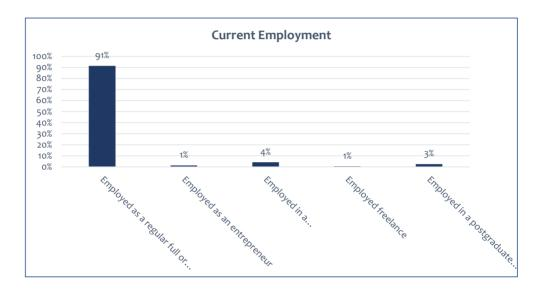
	2. Greek one category that BEST describes your carrent of			1. 1	
				Valid	Cumulative
		Frequency	Percent	Percent	Percent
Valid	Employed full-time	405	62.4%	64%	64%
	Employed part-time	72	11.1%	11%	75%
	Peace Corps/AmeriCorps or other volunteer programs	3	0.5%	0%	76%
	Serving in the US military	2	0.3%	0%	76%
	Attending graduate school, employed full-time or part time	73	11.2%	11%	87%
	Attending graduate school, not employed	37	5.7%	6%	93%
	Not employed, not seeking	8	1.2%	1%	94%
	Not employed, still seeking	35	5.4%	6%	100.0%
	Total System	635	97.8%	100%	
Missing		14	2%		
Total		649	100%		



N	Valid	548
	Missing	101

3. Please select the category which BEST describes your employment

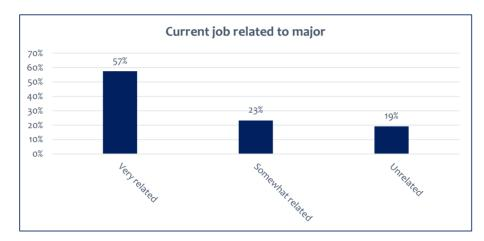
				Valid	Cumulative
		Frequency	Percent	Percent	Percent
Valid	Employed as a regular full or part-time employee	501	77.2%	91%	91%
	Employed as an entrepreneur	7	1.1%	1%	93%
	Employed in a temporary/contract work assignment	23	3.5%	4%	97%
	Employed freelance	3	0.5%	1%	97%
	Employed in a postgraduate internship or fellowship	14	2.2%	3%	100%
	Total System	548	84.4%	100%	
Missing		101	16%		
Total		649	100%		



N	Valid	541
	Missing	108

4. How related is your job to your major?

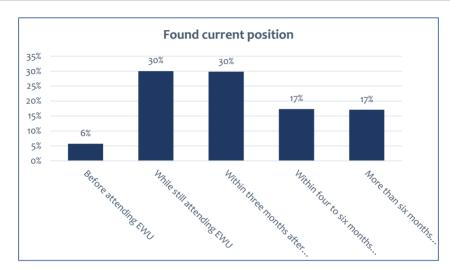
		ta is your job to y			
				Valid	Cumulative
		Frequency	Percent	Percent	Percent
Valid	Very related	311	47.9%	57%	57%
	Somewhat related	126	19.4%	23%	81%
	Unrelated	104	16.0%	19%	100%
	Total System	541	83.4%	100%	
Missing		108	17%		
Total		649	100%		



N	Valid	543
	Missing	106

5. I found my current position

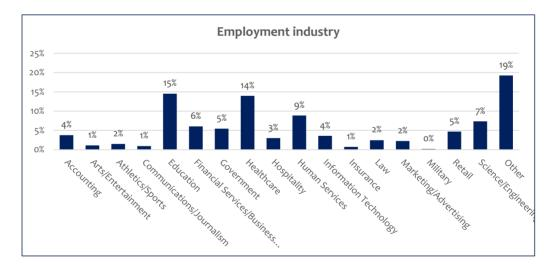
				Valid	Cumulative
		Frequency	Percent	Percent	Percent
Valid	Before attending EWU	31	5%	6%	6%
	While still attending EWU	163	25%	30%	36%
	Within three months after graduation	162	25%	30%	66%
	Within four to six months after graduation	94	14%	17%	83%
	More than six months after graduation	93	14%	17%	100%
	Total System	543	84%	100%	
Missing		106	16%		
Total		649	100%		



N	Valid	530
	Missing	119

6. Which category best reflects your employment industry?

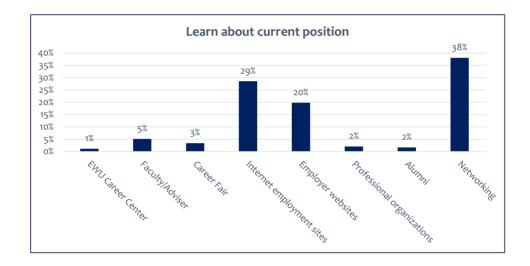
				Valid	Cumulative
		Frequency	Percent	Percent	Percent
Valid	Accounting	20	3.1%	4%	4%
	Arts/Entertainment	6	0.9%	1%	5%
	Athletics/Sports	8	1.2%	2%	6%
	Communications/Journalism	5	0.8%	1%	7%
	Education	77	11.9%	15%	22%
	Financial Services/Business Administration	32	4.9%	6%	28%
	Government	29	4.5%	5%	33%
	Healthcare	74	11.4%	14%	47%
	Hospitality	16	2.5%	3%	50%
	Human Services	47	7.2%	9%	59%
	Information Technology	19	2.9%	4%	63%
	Insurance	4	0.6%	1%	64%
	Law	13	2.0%	2%	66%
	Marketing/Advertising	12	1.8%	2%	68%
	Military	1	0.2%	0%	68%
	Retail	25	3.9%	5%	73%
	Science/Engineering	39	6.0%	7%	81%
	Other	102	15.7%	19%	100%
	Total System	530	81.5%	100%	
Missing		119	18%		
Total		649	100%		



N	Valid	525
	Missing	124

7. How did you learn about your current position?

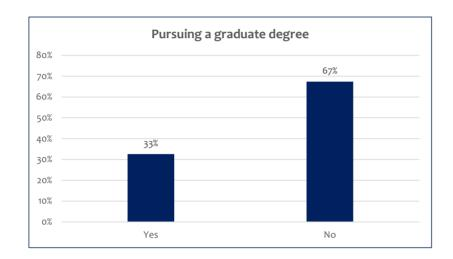
				Valid	Cumulative
		Frequency	Percent	Percent	Percent
Valid	EWU Career Center	6	0.9%	1%	1%
	Faculty/Adviser	27	4.2%	5%	6%
	Career Fair	18	2.8%	3%	10%
	Internet employment sites	150	23.1%	29%	38%
	Employer websites	104	16.0%	20%	58%
	Professional organizations	11	1.7%	2%	60%
	Alumni	9	1.4%	2%	62%
	Networking	200	30.8%	38%	100%
	Total System	525	80.9%	100%	
Missing	-	124	19%		
Total		649	100%		



N	Valid	531
	Missing	118

8. Are you pursuing a graduate degree or other continuing education?

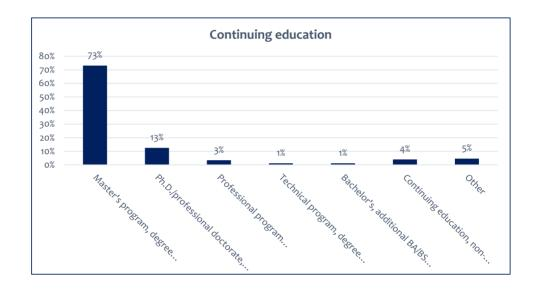
					Valid	Cumulative
			Frequency	Percent	Percent	Percent
Valid	Yes		173	26.7%	33%	33%
	No		358	55.2%	67%	100%
	Total Syst	em	531	82%	100%	
Missing			118	18%		
Total			649	100%		



N	Valid	175
	Missing	474

9. Please select the category which BEST describes your Continuing Education

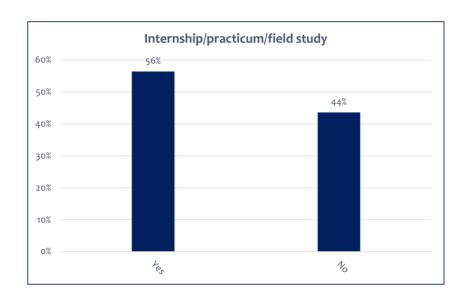
				Valid	Cumulative
		Frequency	Percent	Percent	Percent
Valid	Master's program, degree seeking	128	19.7%	73%	73%
	Ph.D./professional doctorate, degree seeking	22	3.4%	13%	86%
	Professional program certificate seeking	6	0.9%	3%	89%
	Technical program, degree or certificate seeking	2	0.3%	1%	90%
	Bachelor's, additional BA/BS degree	2	0.3%	1%	91%
	Continuing education, non-degree seeking	7	1.1%	4%	95%
	Other	8	1.2%	5%	100%
	Total System	175	27.0%	100%	
Missing		474	73%		
Total		649	100%		



N	Valid	530
	Missing	119

10. Did you have an internship/practicum/field study while you were in college?

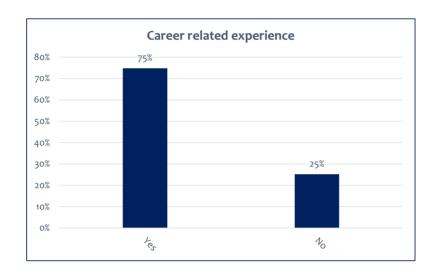
		<u> </u>	Ĭ		Cumulative
		Frequency	Percent	Valid Percent	Percent
Valid	Yes	299	46.1%	56%	56%
	No	231	35.6%	44%	100%
	Total System	530	82%	100%	
Missing		119	18%		
Total		649	100%		



N	Valid	492
	Missing	157

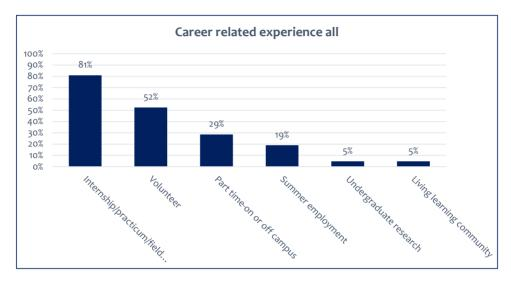
11. Did you have any career related experiences outside of the classroom prior to graduation?

					Cumulative
		Frequency	Percent	Valid Percent	Percent
Valid	Yes	368	56.7%	75%	75%
	No	124	19.1%	25%	100%
	Total System	492	76%	100%	
Missing		157	24%		
Total		649	100%		



12. What types of career related experiences have you had? (Please mark all that apply)

Category	Total
Internship/practicum/field study/clinical practice	81%
Volunteer	52%
Part time-on or off campus	29%
Summer employment	19%
Undergraduate research	5%
Living learning community	5%



N	Valid	484
	Missing	165

13. Please estimate your salary range

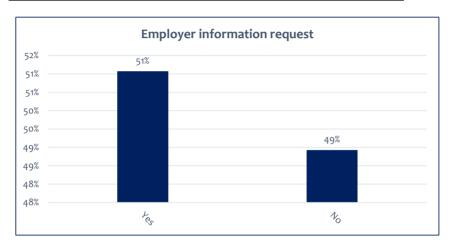
				Valid	Cumulative
		Frequency	Percent	Percent	Percent
Valid	Under \$20,000	87	13.4%	18%	18%
	\$20,000 - \$29,000	100	15.4%	21%	39%
	\$30,000 - \$39,999	100	15.4%	21%	59%
	\$40,000 - \$49,000	79	12.2%	16%	76%
	\$50,000 - 59,000	52	8.0%	11%	86%
	\$60,000+	66	10.2%	14%	100%
	Total System	484	74.6%	100%	
Missing		165	25%		
Total		649	100%		



N	Valid	513
	Missing	136

14. Employer Information Request.

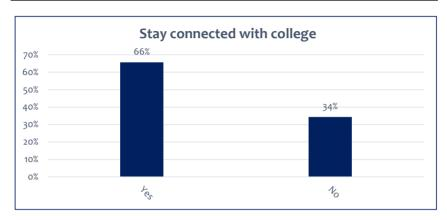
				Valid	Cumulative
		Frequency	Percent	Percent	Percent
Valid	Yes	262	40.4%	51%	51%
	No	251	38.7%	49%	100%
	Total System	513	79%	100%	
Missing		136	21%		
Total		649	100%		



N	Valid	536
	Missing	113

19. Would you like to stay connected with your college or department?

					Cumulative
		Frequency	Percent	Valid Percent	Percent
Valid	Yes	352	54.2%	66%	66%
	No	184	28.4%	34%	100%
	Total System	536	83%	100%	
Missing		113	17%		
Total		649	100%		



20. How would you like to stay connected? (List all)

Category	Total
Receive newsletter or communications from Dean, Department Chair or College Alumni	48%
Alumni gathering	19%
Get involved with EWU's Alumni Association	10%
Join EWU's free Young Professionals Network	5%
Volunteer at events	5%
Career mentor a student	5%
Provide an internship	5%
Career-related presentation to students	10%

