Frequencies- All Responses Combined

Are you pursuing a graduate degree or other continuing ed...

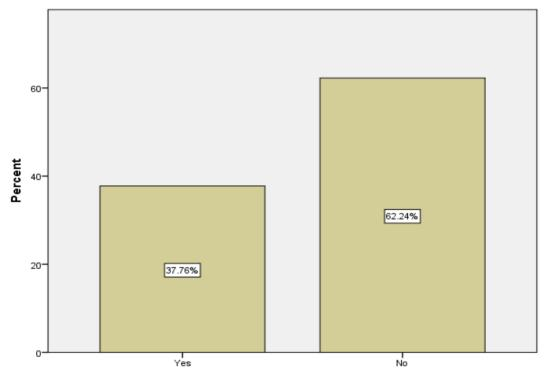
Statistics

Are you pursuing a graduate degree or other continuing ed...

N	Valid	482
	Missing	12

Are you pursuing a graduate degree or other continuing ed...

		Frequency	Percent	Valid Percent	Cumulative Percent
Valid	Yes	182	36.8	37.8	37.8
	No	300	60.7	62.2	100.0
	Total	482	97.6	100.0	
Missing	System	12	2.4		
Total		494	100.0		



Are you pursuing a graduate degree or other continuing ed...

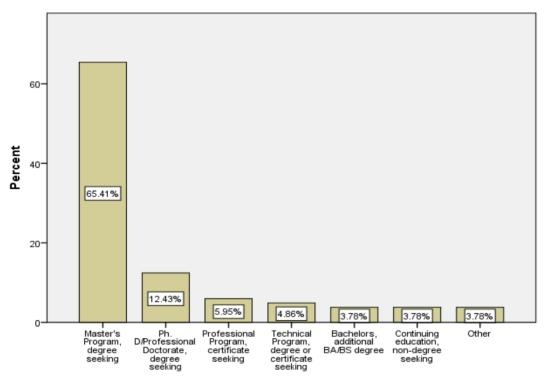
Please select the category which BEST describes your Cont...

Statistics

Please select the category which BEST describes your Cont...

١	N Valid	185
	Missing	309

		Frequency	Percent	Valid Percent	Cumulative Percent
Valid	Master's Program, degree seeking	121	24.5	65.4	65.4
	Ph.D/Professional Doctorate, degree seeking	23	4.7	12.4	77.8
	Professional Program, certificate seeking	11	2.2	5.9	83.8
	Technical Program, degree or certificate seeking	9	1.8	4.9	88.6
	Bachelors, additional BA/BS degree	7	1.4	3.8	92.4
	Continuing education, non- degree seeking	7	1.4	3.8	96.2
	Other	7	1.4	3.8	100.0
	Total	185	37.4	100.0	
Missing	System	309	62.6		
Total		494	100.0		



Please select the category which BEST describes your Cont...

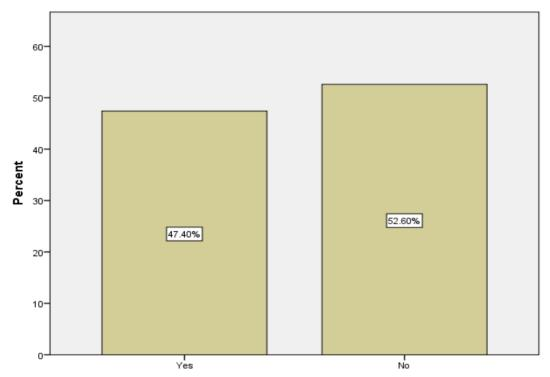
Did you have an internship/practicum/field study while yo...

Statistics

Did you have an internship/practicum/field study while yo...

N	Valid	481
	Missing	13

		Frequency	Percent	Valid Percent	Cumulative Percent
Valid	Yes	228	46.2	47.4	47.4
	No	253	51.2	52.6	100.0
	Total	481	97.4	100.0	
Missing	System	13	2.6		
Total		494	100.0		į



Did you have an internship/practicum/field study while yo...

Did you have any career-related experiences outside of cl...

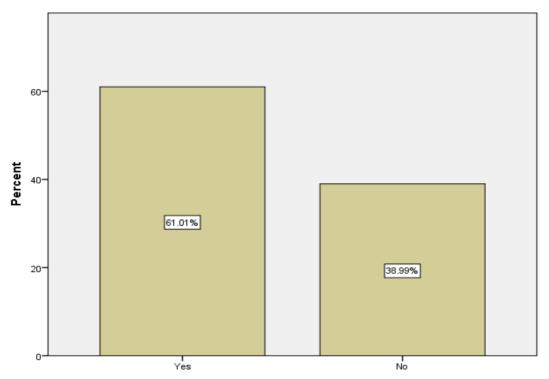
Statistics

Did you have any careerrelated experiences outside of cl...

N	Valid	477
	Missing	17

Did you have any career-related experiences outside of cl...

	,	_				
			Frequency	Percent	Valid Percent	Cumulative Percent
Valid	Yes		291	58.9	61.0	61.0
	No		186	37.7	39.0	100.0
	Total		477	96.6	100.0	
Missing	System		17	3.4		
Total			494	100.0		



Did you have any career-related experiences outside of cl...

Have you volunteered or participated in community service...

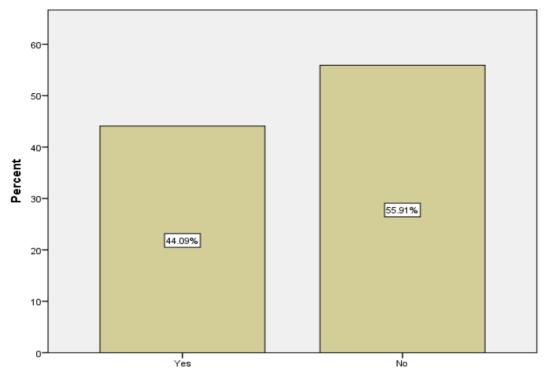
Statistics

Have you volunteered or participated in community service...

N	Valid	465
	Missing	29

Have you volunteered or participated in community service...

		Frequency	Percent	Valid Percent	Cumulative Percent
Valid	Yes	205	41.5	44.1	44.1
	No	260	52.6	55.9	100.0
	Total	465	94.1	100.0	
Missing	System	29	5.9		
Total		494	100.0		



Have you volunteered or participated in community service...

Check one category that BEST describes your current emplo...

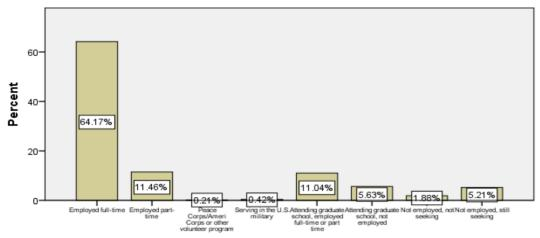
Statistics

Check one category that BEST describes your current emplo...

N Valid	480
Missing	14

Check one category that BEST describes your current emplo..

		Frequency	Percent	Valid Percent	Cumulative Percent
Valid	Employed full-time	308	62.3	64.2	64.2
	Employed part-time	55	11.1	11.5	75.6
	Peace Corps/AmeriCorps or other volunteer program	1	.2	.2	75.8
	Serving in the U.S. military	2	.4	.4	76.3
	Attending graduate school, employed full-time or part time	53	10.7	11.0	87.3
	Attending graduate school, not employed	27	5.5	5.6	92.9
	Not employed, not seeking	9	1.8	1.9	94.8
	Not employed, still seeking	25	5.1	5.2	100.0
	Total	480	97.2	100.0	
Missing	System	14	2.8		
Total		494	100.0		



Check one category that BEST describes your current emplo...

Please select the category which BEST describes your empl...

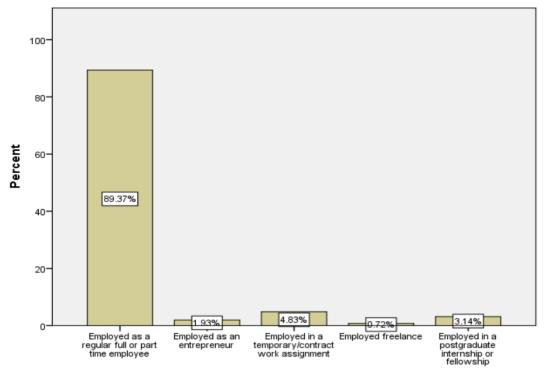
Statistics

Please select the category which BEST describes your empl...

N Valid	414
Missing	80

Please select the category which BEST describes your empl...

		Frequency	Percent	Valid Percent	Cumulative Percent
Valid	Employed as a regular full or part time employee	370	74.9	89.4	89.4
	Employed as an entrepreneur	8	1.6	1.9	91.3
	Employed in a temporary/contract work assignment	20	4.0	4.8	96.1
	Employed freelance	3	.6	.7	96.9
	Employed in a postgraduate internship or fellowship	13	2.6	3.1	100.0
	Total	414	83.8	100.0	
Missing	System	80	16.2		
Total		494	100.0		



Please select the category which BEST describes your empl...

Which Category best reflects your employment industry?

Statistics

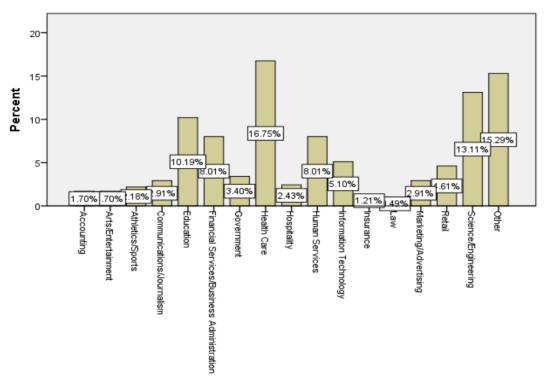
Which Category best reflects your employment

industry?	industry?					
N	Valid	412				
	Missing	82				

Which Category best reflects your employment industry?

		Frequency	Percent	Valid Percent	Cumulative Percent
Valid	Accounting	7	1.4	1.7	1.7
	Arts/Entertainment	7	1.4	1.7	3.4
	Athletics/Sports	9	1.8	2.2	5.6
	Communications/Journalism	12	2.4	2.9	8.5
	Education	42	8.5	10.2	18.7
	Financial Services/Business Administration	33	6.7	8.0	26.7
	Government	14	2.8	3.4	30.1
	Health Care	69	14.0	16.7	46.8
	Hospitality	10	2.0	2.4	49.3
	Human Services	33	6.7	8.0	57.3
	Information Technology	21	4.3	5.1	62.4
	Insurance	5	1.0	1.2	63.6
	Law	2	.4	.5	64.1
	Marketing/Advertising	12	2.4	2.9	67.0
	Retail	19	3.8	4.6	71.6
	Science/Engineering	54	10.9	13.1	84.7
	Other	63	12.8	15.3	100.0

	Total	412	83.4	100.0	I
Missing	System	82	16.6		
Total		494	100.0		



Which Category best reflects your employment industry?

How did you learn about your current position?

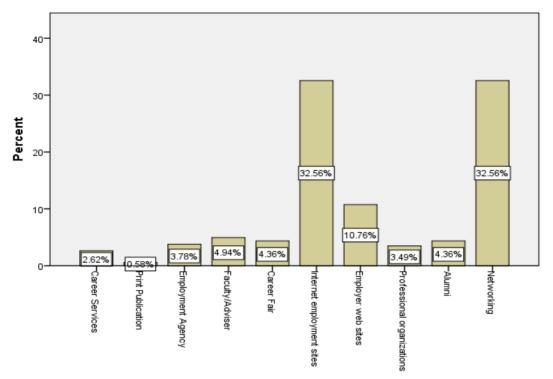
Statistics

How did you learn about your current position?

N	Valid	344
	Missing	150

How did you learn about your current position?

		Frequency	Percent	Valid Percent	Cumulative Percent
Valid	Career Services	9	1.8	2.6	2.6
	Print Publication	2	.4	.6	3.2
	Employment Agency	13	2.6	3.8	7.0
	Faculty/Adviser	17	3.4	4.9	11.9
	Career Fair	15	3.0	4.4	16.3
	Internet employment sites	112	22.7	32.6	48.8
	Employer web sites	37	7.5	10.8	59.6
	Professional organizations	12	2.4	3.5	63.1
	Alumni	15	3.0	4.4	67.4
	Networking	112	22.7	32.6	100.0
	Total	344	69.6	100.0	
Missing	System	150	30.4		
Total		494	100.0		



How did you learn about your current position?

How related is your job to your major?

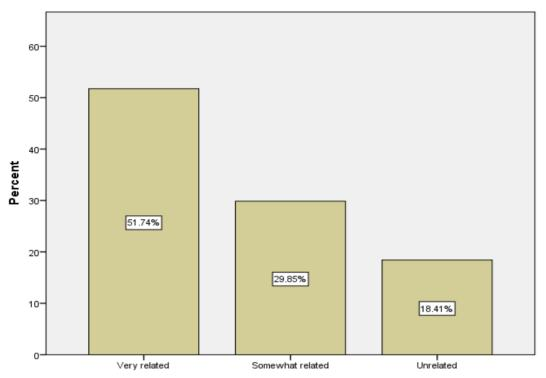
Statistics

How related is your job to your major?

N	Valid	402
	Missing	92

How related is your job to your major?

		Frequency	Percent	Valid Percent	Cumulative Percent
Valid	Very related	208	42.1	51.7	51.7
	Somewhat related	120	24.3	29.9	81.6
	Unrelated	74	15.0	18.4	100.0
	Total	402	81.4	100.0	
Missing	System	92	18.6		
Total		494	100.0		



How related is your job to your major?

I found my current position:

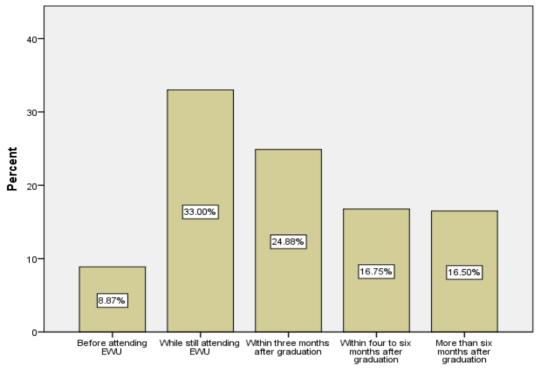
Statistics

I found my current position:

N	Valid	406
	Missing	88

I found my current position:

		Frequency	Percent	Valid Percent	Cumulative Percent
Valid	Before attending EWU	36	7.3	8.9	8.9
	While still attending EWU	134	27.1	33.0	41.9
	Within three months after graduation	101	20.4	24.9	66.7
	Within four to six months after graduation	68	13.8	16.7	83.5
	More than six months after graduation	67	13.6	16.5	100.0
	Total	406	82.2	100.0	
Missing	System	88	17.8		
Total		494	100.0		



I found my current position:

Please estimate your salary range (optional): Note: Sala...

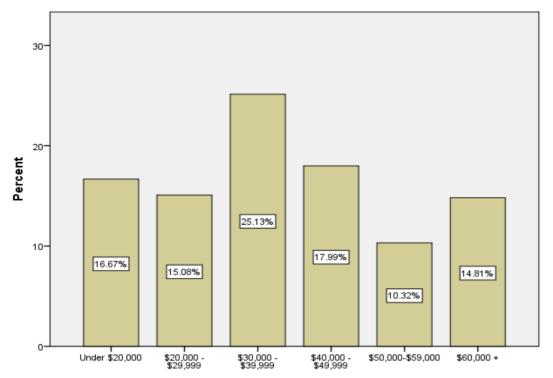
Statistics

Please estimate your salary range (optional): Note: Sala...

N	Valid	378
	Missing	116

Please estimate your salary range (optional): Note: Sala...

		Frequency	Percent	Valid Percent	Cumulative Percent
Valid	Under \$20,000	63	12.8	16.7	16.7
	\$20,000 - \$29,999	57	11.5	15.1	31.7
	\$30,000 - \$39,999	95	19.2	25.1	56.9
	\$40,000 - \$49,999	68	13.8	18.0	74.9
	\$50,000-\$59,000	39	7.9	10.3	85.2
	\$60,000 +	56	11.3	14.8	100.0
	Total	378	76.5	100.0	
Missing	System	116	23.5		
Total		494	100.0		



Please estimate your salary range (optional): Note: Sala...

Would you like to stay connected with your college or dep...

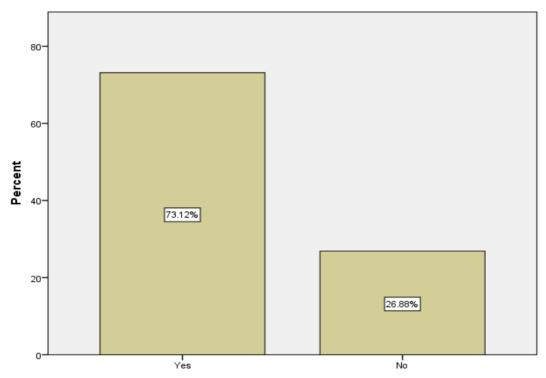
Statistics

Would you like to stay connected with your college or dep...

N Valid	413
Missing	81

Would you like to stay connected with your college or dep...

		Frequency	Percent	Valid Percent	Cumulative Percent
Valid	Yes	302	61.1	73.1	73.1
	No	111	22.5	26.9	100.0
	Total	413	83.6	100.0	
Missing	System	81	16.4		
Total		494	100.0		



Would you like to stay connected with your college or dep...